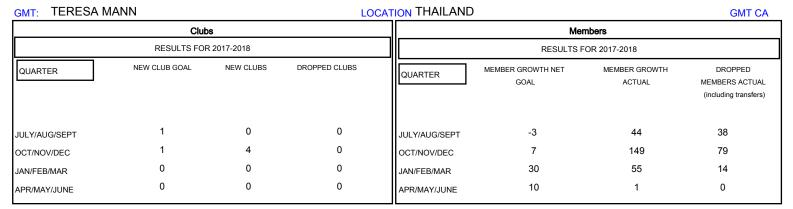
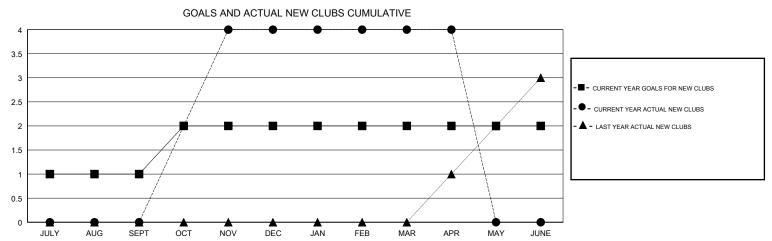


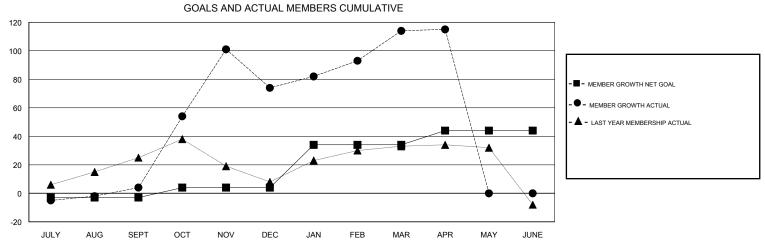
## MONTHLY MEMBERSHIP PROGRESS REPORT

## District 310 E

Results as of: 04/30/2018







DROPPED CLUBS: 0		36 CLUBS OF 57 ADDED 1 OR MORE NEW MEMBERS	GENDER DISTRIBUTION           MALE         685 (45.58%)           FEMALE         818 (54.42%)	
DROPPED MEMBERS			Women Percentage Fiscal Year Goal: 53%	
DECEASED	3	CLICK HERE FOR CUMULATIVE MEMBERSHIP DATA	TOTAL FAMILY UNIT MEMBERS	87
CLUB CANCELLED	0			49
OTHER	128		FAMILY MEMBERS PAYING HALF  DUES	
TOTAL	131			